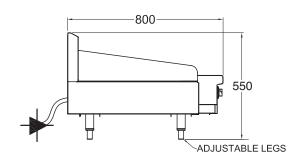
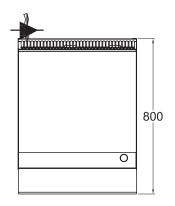


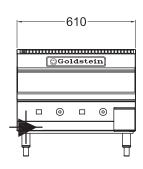
## 800 SERIES GRIDDLE PLATE

## GPEDB24 - Electric

- · I2 mm Mild Steel Plate maximizes heat transfer to food
- · Stainless Steel fascia and sides, spill zone and drip trays for ease of cleaning
- Thermostat control
- · Front grease trough, generous chute and catcher







## GPEDB24

2 Phase

## **SPECIFICATIONS**

Dimensions (WxDxH)	610 x 800 x 550 mm
Working height	300 mm
Plate Size (WxDxH)	610 x 520 x 12 mm

Electric Connection	2 phase
Rating	I2 kW
Weight	50 kg
Packed	0.3 m <sup>3</sup>

Australia's premier food service equipment manufacturer











