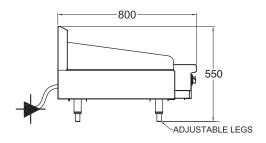
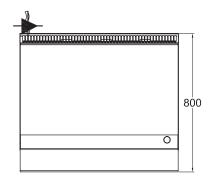


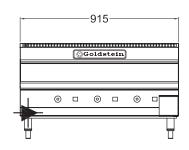
800 SERIES GRIDDLE PLATE

GPEDB36 - Electric

- · I2 mm Mild Steel Plate maximizes heat transfer to food
- · Stainless Steel fascia and sides, spill zone and drip trays for ease of cleaning
- Thermostat control
- · Front grease trough, generous chute and catcher







GPEDB36

SPECIFICATIONS

Dimensions (WxDxH)	915 x 800 x 550 mm
Working height	300 mm
Plate Size (WxDxH)	915 x 520 x 12 mm

→ 3 Phase, 415V + N + V

Electric Connection	3 phase, 415V + N + E
Rating	I8 kW
Weight	85 kg
Packed	0.4 m ³

Australia's premier food service equipment manufacturer











